

1. ALL DOOR DIMENSIONS HAVE BEEN SPECIFIED BASE SIZES PRODUCED BY DOOR MANUFACTURERS LISTED BELOW.

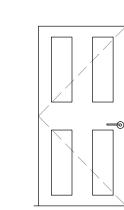
IF SPECIFIED DOORS ARE SUBSTITUTED WITH ANOTHER MANUFACTURE, FINAL AND ROUGH DIMENSIONS MAY VARY AND

G.C. SHALL COORDINATE ALL DIMENSIONS BEFORE ORDERING. ANY SUBSTITUTIONS SHALL BE APPROVED AND OF EQUAL QUALITY 2. G.C. TO FIELD VERIFY ALL DIMENSIONS AND EXISTING CONDITIONS OF ALL ROUGH OPENINGS

3. ALL EXISTING DOOR HEADERS SHALL REMAIN THE SAME.4. ALL GLASS TO BE CLASS II TEMP. SAFETY GLASS

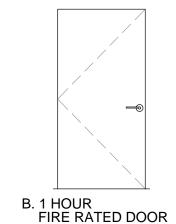
5. ALLOW 6" BETWEEN WALL AND DOOR HINGE MIN. CONFIRM ALL ADA CLEARANCES.

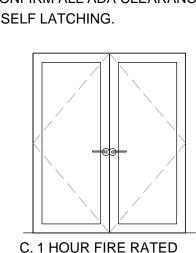
6. ALL FIRE RATED DOORS TO BE SELF-CLOSING AND SELF LATCHING.



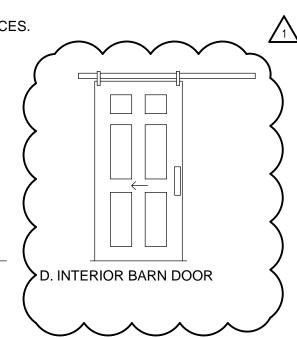
A. PANEL INTERIOR

DOOR AND FRAME





FRENCH DOORS



DOOR / HARDWARE KEYNOTES

- I. CONTRACTOR TO SUBMIT INDICATION OF MIAMI-DADE PRODUCT APPROVAL, PRODUCT DATA AND SHOP DRAWINGS FOR ALL DOORS FOR ARCHITECT REVIEW AND APPROVAL PRIOR TO INSTALLATION.
- 2. CONTRACTOR TO SUBMIT CUT-SHEETS FOR ALL HARDWARE FOR ARCHITECT REVIEW AND APPROVAL PRIOR TO INSTALLATION.
- 3. HANDLES, PULLS, LATCHES, LOCKS AND OTHER OPERATING DEVICES ON ACCESSIBLE DOORS SHALL BE LEVER-OPERATED MECHANISMS, PUSH-TYPE MECHANISMS OR U-SHAPED HANDLES. HARDWARE SHALL BE MOUNTED NO HIGHER THAN 48 INCHES ABOVE THE FINISHED FLOOR.
- 4. THE MAXIMUM FORCE FOR PUSHING OR PULLING OPEN A DOOR SHALL BE AS FOLLOWS:

 A) EXTERIOR HINGED DOORS 8.5 LBF
- C) SLIDING OR FOLDING DOORS 5 LBF

 5. EGRESS DOORS SHALL BE READILY OPERABLE FROM

B) INTERIOR HINGED DOORS - 5 LBF

KNOWLEDGE OR EFFORT.

6. THRESHOLDS AT DOORWAYS SHALL NOT EXCEED ½" IN HEIGHT, IN COMPLIANCE WITH CHAPTER FBC I 008.1.7.

THE EGRESS SIDE WITHOUT THE USE OF A KEY OR SPECIAL

CLIENT:

701 4th Street

Interior Renovations

701 4th Street Miami Beach, FL 33139 Folio: 02-4203-009-3040



333 SE 2ND AVENUE, SUITE 2066 MIAMI, FL 33131 Tel: 786.218.5335 License #AA 26002467

WWW.CASTELLANOSDESIGN.COM

No. DATE ISSUED / REVISED

1 29 AUG/16 SCHEMATIC DESIGN

2 1 SEP/16 DESIGN REVISION - 1

3 30 SEP/16 CONSTRUCTION DOCUMENTS
4 15 NOV/16 CLIENT REVISION

5 05 DEC/16 PERMITTING REVISION - 1

ALL DRAWN AND WRITTEN MATERIAL CONTAINED HEREIN IS THE SOLE PROPERTY OF CASTELLANOS DESIGN STUDIO, LLC. AND MAY NOT BE DUPLICATED, PUBLISHED, DISCLOSED OR USED WITHOUT EXPRESS WRITTEN CONSENT OF CASTELLANOS DESIGN STUDIO, LLC. THE DRAWINGS ARE SCOPE DOCUMENTS WHICH INDICATE THE GENERAL SCOPE OF WORK, AND SUCH, DO NOT NECESSARILY DESCRIBE ALL WORK REQUIRED FOR THE FULL PERFORMANCE AND COMPLETION OF THE WORK. GENERAL CONTRACTOR IS TO FURNISH AND INSTALL ALL ITEMS REQUIRED FOR THE PROPER COMPLETION OF ITS WORK WITHOUT ADJUSTMENT TO THE CONTRACT AMOUNT UNLESS SCOPE OF WORK CHANGES FROM THAT INDICATED ON THE DRAWINGS. IN THE EVENT OF A CONFLICT WITHIN OR AMONG THE CONTRACT DOCUMENTS, THAT DOCUMENT PLACING THE GREATEST BURDEN UPON GENERAL.

CONTRACTOR SHALL GOVERN. THE GENERAL CONTRACTOR SHALL CAREFULLY STUDY AND COMPARE ALL DRAWINGS, REPORTING ANY ERROR, INCONSISTENCY OR OMISSION HE MAY DISCOVER AND REPORT

TO CDS AND IN NO CASE SHALL PROCEED IN UNCERTAINTY.





FLORIDA ARCHITECT LICENSE AR 96133

PROJECT NO: 2016-17

DOOR SCHEDULE

CHECKED BY : WC SHEET NO :

© 2016 BY CDS

SCALE: AA A-6.1