CBUCK Engineering

Specialty Structural Engineering

CBUCK, Inc. Certificate of Authorization #8064

Evaluation Report

"Cee-Lock Panel"

Metal Roof Assembly

Manufacturer:

Berridge Manufacturing Company

1720 Maury Road Houston, TX 77026 (800) 231-8127

for

Florida Product Approval

FL 11269.1 R7

Florida Building Code 7th Edition (2020)

Method: 1 - D

Category: Roofing

Sub - Category: Metal Roofing

Product: "Cee-Lock" Roof Panel

Material: Steel

Panel Thickness: 24 gauge

Panel Width: 16-1/2" or 11-3/4"

Support: Wood Deck

Prepared by:

James L. Buckner, P.E., S.E.C.B.

Florida Professional Engineer # 31242

Florida Evaluation ANE ID: 1916

Project Manager: Diana Galloway Report No. 20-227-CL-S4W-ER

(Revises Report No. 18-132-CL-S4W-ER, FL11269.1 R6)

Date: 09 / 17 / 20

Contents:

Evaluation Report Pages 1-10

This item has been electronically signed and sealed by James L. Buckner, P.E., on this date using a Digital Signature. Printed copies of this document are not considered signed and sealed, and the signature must be verified on any electronic copies.

No 31242

2020.09.17 13:23:17 -04'00'



Report No.: 20-227-CL-S3W-ER

Page 2 of 10

Specialty Structural Engineering

CBUCK, Inc. Certificate of Authorization #8064

Manufacturer: Berridge Manufacturing Company

1720 Maury Road Houston, TX 77026 (800) 231-8127 www.berridge.com

Product Name: "Cee-Lock"

Product Category: Roofing

Product Sub-Category Metal Roofing

Compliance Method: State Product Approval Rule 61G20-3.005 (1) (d)

Product/System

"Cee-Lock" Snap-Lock Roof Panel

Description:

1-1/2" Rib Height, 24 gauge Steel roof panel restrained by panel clips fastened into

Plywood Deck.

Product Assembly as Evaluated:

Refer to Page 4 of this report for product assembly components/materials &

standards:

- 1. Roof Panel
- 2. Panel Clip
- 3. Fasteners
- 4. Underlayment
- 5. Insulation (Optional)

Support: Type:

Wood Deck

(Design of support and its attachment to support framing is outside the scope of

this evaluation.)

Description:

15/32 (min.) or greater plywood, (Per Table A),

• or Wood plank (min. specific gravity of 0.42)

Slope: Minimum slope shall be in compliance with FBC Chapter 15 Section 1507.4.2,

applicable code sections and in accordance with manufacturer's

recommendations.

Performance: Wind Uplift Resistance:

• Design Uplift Pressure: Refer to Table A

(Refer to "Table A" attachment details

herein)



Report No.: 20-227-CL-S3W-ER

Page 3 of 10

Specialty Structural Engineering

CBUCK, Inc. Certificate of Authorization #8064

Performance Standards:

The product described herein has demonstrated compliance with:

- UL580-06 Test for Uplift Resistance of Roof Assemblies
- UL 1897-12 Uplift test for roof covering systems
- TAS 125-03 Standard Requirements for Metal Roofing Systems

Standards Equivalency:

The UL 580-94 & UL 1897-98 standard version used to test the evaluated product assembly is equivalent with the prescribed standards in UL 580-06 & UL 1897-12 adopted by the Florida Building Code 7th Edition (2020).

Code Compliance:

The product described herein has demonstrated compliance with Florida Building Code 7th Edition (2020), Section 1504.3.2.

Evaluation Report Scope:

This product evaluation is limited to compliance with the structural requirements of the Florida Building Code, as related to the scope section to Florida Product Approval Rule 61G20-3.001.

Limitations and Conditions of Use:

- Scope of "Limitations and Conditions of Use" for this evaluation:
 - This evaluation report for "Optional Statewide Approval" contains technical documentation, specifications and installation method(s) which include "Limitations and Conditions of Use" throughout the report in accordance with Rule 61G20-3.005. Per Rule 61G20-3.004, the Florida Building Commission is the authority to approve products under "Optional Statewide Approval".
- Option for application outside "Limitations and Conditions of Use"
 Rule 61G20-3.005(1)(e) allows engineering analysis for "project specific approval by the local authorities having jurisdiction in accordance with the alternate methods and materials authorized in the Code". Any modification of the product as evaluated in this report and approved by the Florida Building Commission is outside the scope of this evaluation and will be the responsibility of others.
- This report is a building code product evaluation per FLPE rule (FAC) 61G15-36 to comply with Florida product approval rule (FAC) 61G20-3. This evaluation report is part of the Florida Building Commission approval for the listed code related criteria. This report by James Buckner, P.E. and CBUCK Engineering is not a design certification of code compliance construction submittal documentation, per FBC section 107, for any individual structure, site specific or permit design.
- All metal components and fasteners shall be corrosion resistant in accordance with applicable sections of FBC, including but limited to Sections 1504.3.2, 1506.6 and 1507.4.4.
- Design of support system is outside the scope of this report.
- Fire Classification is outside the scope of Rule 61G20-3, and is therefore not included in this evaluation.
- This evaluation report does not evaluate the use of this product for use in the High Velocity Hurricane Zone code section. (Dade & Broward Counties)

Quality Assurance:

The manufacturer has demonstrated compliance of roof panel products in accordance with the Florida Building Code and Rule 61G20-3.0005 (3) for manufacturing under a quality assurance program audited by an approved quality assurance entity through UL, LLC (FBC Organization #: QUA 9625).



Report No.: 20-227-CL-S3W-ER

Page 4 of 10

Specialty Structural Engineering

CBUCK, Inc. Certificate of Authorization #8064

Components/Materials (by Manufacturer):

Roof Panel: Berridge "Cee-Lock"

Material: Steel

Thickness: 24 gauge (min.)

16.5" (max.) Coverage, or Panel Width(s):

11.75 (max.) Coverage

1-1/2" Rib Height: Yield Strength: 40 ksi min.

Steel Grade: 40

Corrosion Resistance: In compliance with FBC Section 1507.4.3:

ASTM A792 coated, or

ASTM A653 G90 galvanized steel

Roof Panel Clips: PICK ONE OF THE FOLLOWING:

Berridge "Cee-Clip" CLIP 1 Type: One-Piece, fixed clip

Material: Steel Thickness: 24 Gauge

Dimensions: 1-7/16" (tall) x 1-3/8" (wide) x 3" (long)

Berridge "Cee-Rib" Clip CLIP 2

Type: One-Piece, fixed continuous clip

Material: Steel

24 Gauge or 22 Gauge (See Table A) Thickness:

Dimensions: 1-7/16"(tall) x 1-3/8"(wide) x continuous (w/panel length

40 ksi min. Yield Strength:

Per FBC Section 1506.7 Corrosion Resistance:

Vinyl Weatherseal:

Berridge "Weatherseal" Berridge "Weatherseal"

Patent 4641475 Patent 4641475 Snap on seam Snap on seam

PICK ONE OF THE FOLLOWING: Fastener:

Pancake-Head Wood Screw **FASTENER 1**

Size: #10 x 1"

Pancake-Head Wood Screw FASTENER 2

Size: #12-11 x 1"

Corrosion Resistance: Per FBC Section 1506.6 and 1507.4.4

Per ANSI/ASME B18.6.1 Standard:

Components& Materials: Underlayment: (by Others)

Material and application shall be in compliance with FBC Section 1507.1.1 and in accordance with applicable code sections and manufacturer's recommendations.

Insulation (Optional):

Type: Rigid Insulation Board

3" (max.) Thickness:

Properties:

2.25 pcf (lbs/ft3) min. Density:

20 psi min. Or Compressive Strength:

Insulation Notes:

Rigid Insulation shall meet minimum density OR compressive strength.



Report No.: 20-227-CL-S3W-ER

Page 5 of 10

Specialty Structural Engineering

CBUCK, Inc. Certificate of Authorization #8064

 Insulation shall comply with FBC Section 1508. When insulation is incorporated, fastener length shall conform to penetrate thru bottom of support a minimum of 3/16".

Installation:

Installation Method:

(Refer to "TABLE A" below and drawings at the end of this report.)

- Clip Spacing or Fastener Spacing Along Continuous Clip:
 Refer to "TABLE A" Below (along the length of the panel)
- # fasteners per Clip: Refer to "TABLE A" Below
- Rib Interlock: Snap-Lock
 (Panel ribs shall be fully engaged to form an integral snap-lock.)
- Minimum fastener penetration thru bottom of support, 3/16".
- For panel construction at the end of panels, refer to manufacturer's instructions and any site specific design.

TABLE "A"												
ALLOWABLE LOADS												
#	Panel Width	Deck Thickness	Panel Clip	Fastener	# Fasteners per Attachment	Clip or Fastener Spacing	Vinyl Weather Seal?	DESIGN PRESSURE (PSF)				
1.	11-3/4"	15/32"min.	Cee-Clip	#12	2	20"	No	- 56				
2.	16-1/2"	15/32"min.	24 Ga. Cee-Rib	#10	1	20"	No	- 74.75				
3.	16-1/2"	15/32"min.	24 Ga. Cee-Rib	#10	1	10"	No	-108.5				
4.	11-3/4"	15/32"min.	24 Ga. Cee-Rib	#12	1	4"	No	- 176				
5.	11-3/4"	15/32"min.	Cee-Clip	#12	2	8"	No	- 176				
6.	16-1/2"	15/32"min.	22 Ga. Cee-Rib	#12	1	6"	Yes	- 146				
•	Allowable design pressure(s) for allowable stress design (ASD).											

Install the "Cee-Lock" roof panel assembly in compliance with the installation method listed in this report and applicable code sections of FBC 7th Edition (2020). The installation method described herein is in accordance with the scope of this evaluation report. Refer to manufacturer's installation instructions as a supplemental guide for attachment.



Report No.: 20-227-CL-S3W-ER

Page 6 of 10

Specialty Structural Engineering

CBUCK, Inc. Certificate of Authorization #8064

Referenced Data:

TAS 125-03 Uplift Test (Per UL580-94 and UL 1897-98)
 By Force Engineering & Testing Inc.(FBC Organization #TST ID: 5328)
 Report #: 49-0194TA, 49-0194TB & 49-0194TC, Test Date: 09/21/06

TAS 125-03 Uplift Test (Per UL580-06 and UL 1897-04)
 By Force Engineering & Testing Inc.(FBC Organization #TST ID: 5328)
 Report #: 49-0192T-13A,B, Test Date: 10/28/13

TAS 125-03 Uplift Test
 By Force Engineering & Testing Inc. (FBC Organization ID# TST 5328)
 Report # 49-0009T-18B, Dated 4/11/18

3. Quality Assurance
UL, LLC (FBC Organization #: QUA 9625)

4. Equivalency of Test Standard Certification By James L. Buckner, P.E. @ CBUCK Engineering (FBC Organization # ANE 1916)

Certification of Independence
 By James L. Buckner, P.E. @ CBUCK Engineering
 (FBC Organization # ANE 1916)

6. Engineering Analysis
By CBUCK Engineering

Report No.: 20-227-CL-S3W-ER

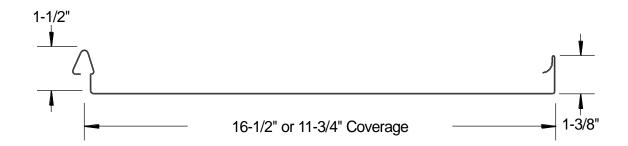
Page 7 of 10

Specialty Structural Engineering

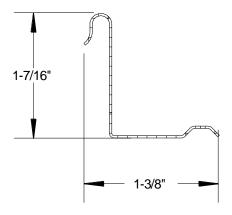
CBUCK, Inc. Certificate of Authorization #8064

Installation Method Berridge Manufacturing Company "Cee-Lock" (24 gauge Steel) Roof Panel attached to Wood Deck

Drawings



Typical Panel Profile



Berridge "Cee-Clip" Panel Clip Profile Side View



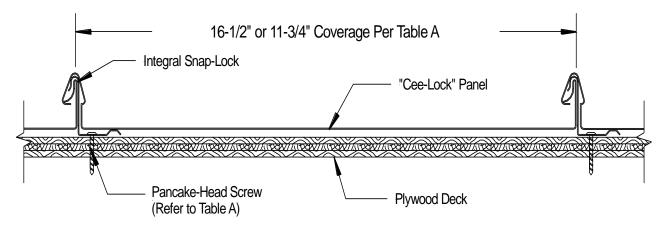
Report No.: 20-227-CL-S3W-ER

Page 8 of 10

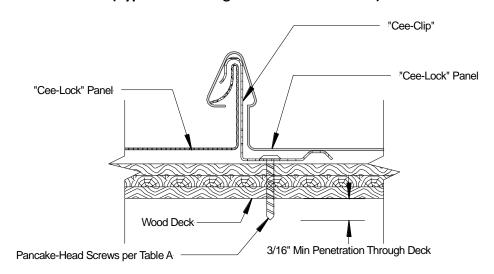
Specialty Structural Engineering

CBUCK, Inc. Certificate of Authorization #8064

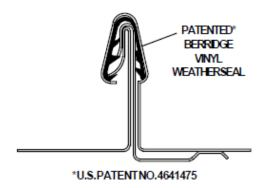
Installation Method Berridge Manufacturing Company "Cee-Lock" (24 gauge Steel) Roof Panel attached to Wood Deck



Typical Assembly Profile View (Typical Fastening Pattern Across Width)



Typical Panel Clip Assembly



Typical Clip Assembly with Berridge Vinyl Weatherseal (Refer to Table A)

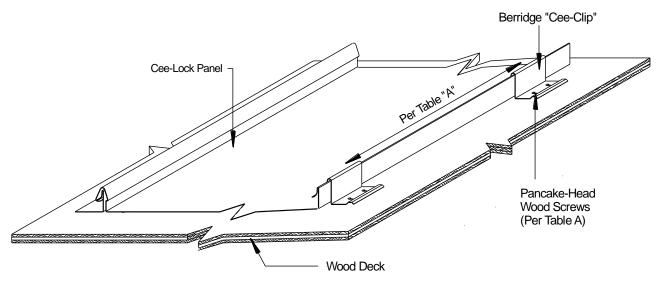
Report No.: 20-227-CL-S3W-ER

Page 9 of 10

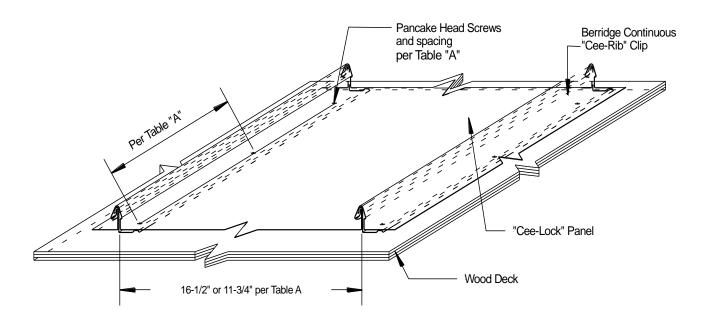
Specialty Structural Engineering

CBUCK, Inc. Certificate of Authorization #8064

Installation Method Berridge Manufacturing Company "Cee-Lock" (24 gauge Steel) Roof Panel attached to Wood Deck



Typical Roof Assembly with Berridge "Cee-Clip" Panel Clip - Isometric View



Typical Roof Assembly with Berridge Continuous "Cee-Rib" Panel Clip - Isometric View



Report No.: 20-227-CL-S3W-ER

Page 10 of 10

Specialty Structural Engineering

CBUCK, Inc. Certificate of Authorization #8064

Installation Method Berridge Manufacturing Company "Cee-Lock" (24 gauge Steel) Roof Panel attached to Wood Deck

TABLE "A" ALLOWABLE LOADS												
#	Panel Width	Deck Thickness	Panel Clip	Fastener	# Fasteners per Attachment	Clip or Fastener Spacing	Vinyl Weather Seal?	DESIGN PRESSURE (PSF)				
1.	11-3/4"	15/32"min.	Cee-Clip	#12	2	20"	No	- 56				
2.	16-1/2"	15/32"min.	24 Ga. Cee-Rib	#10	1	20"	No	- 74.75				
3.	16-1/2"	15/32"min.	24 Ga. Cee-Rib	#10	1	10"	No	-108.5				
4.	11-3/4"	15/32"min.	24 Ga. Cee-Rib	#12	1	4"	No	- 176				
5.	11-3/4"	15/32"min.	Cee-Clip	#12	2	8"	No	- 176				
6.	16-1/2"	15/32"min.	22 Ga. Cee-Rib	#12	1	6"	Yes	- 146				